NEXT LUNCHEON SEPTEMBER 18   38th SEASON     MEMBERS   NINE   NOT 1   NOT 1     ADEY   NEXT LUNCHEON SEPTEMBER 18   Sole Subscrept 10     MEMBERS   NINE   NOT   NOT     ADEY   Not 1   Not 1     AME Front 2   D     AMESTECS microsoft front 4   C     Back   C     BACK Front 4   D     ADEY   Back	HILLVIEW SENIOR MEN'S GOLF LEAGUE									
TEE-TIME LIST   Points SCHEDULED   Points Scher   Won over   Minimum   Average 2024   Minimum   Average 2024     ADEY   pave   Front   6   B   2024   Old   Old   Old   Old   Point   Score***   Score										
TEE-TIME LIST   Points over   Won over   Minimum   Average 2024   Minimum   Average 2024     MEMBERS   NINE   Quota*   Fight   Quota*   WinNERS   Front Back   2024   Old   Win   Average     ADEY   pave   Front   6   B   WinNERS   Front Back   6   5   5.0     ANGELO   Joek   Front   2   D   4   40   6   5   5.0     ANGELO   Joek   Back   6   B   EVEN   5   4   4.5   5   6   510   5   4   4.5     BARDEX   Joe   Back   2   D   +1   D   Front \$20   3   530   2   1   1.7     BARDES   Rohado   Front \$3   C   -   4   50   4   4.2     BARDEX   Yon   Back   2   D   -   5   4   4.8     BARDEX   Rohado										
LIST SCHEDULED MEMBERS   LIST NNW   Assigned Quota*   Over Fight Fight Quota   Points Scored   in Scored   Minimum Quota   Average Point Score***     ADEY   DAVE   Front   6   B   WINNERS   Fort Back   0/d   Point Score***   Score***	1									
NINE   New   Assigned   Old   Screet   Old   Score****   Score   Sc	Last 3									
MEMBERS   NINE   Quota   Fright Fight   Quota   WINNERS   Front   Back   Score***   Score*** </td <td>Scores</td>	Scores									
Internet of the second of the secon	Adjstd Pi									
ANGELO   JORN   Front   8   A     ANNGLO   JORN   Front   2   D   50   8   7   7.0     ARMSTRONG   TOM   Back   6   B   EVEN   50   2   1   1.4     ARMSTRONG   TOM   Back   6   B   EVEN   50   2   1   1.4     ARMSTRONG   TOM   Back   2   D   +11   D   510   6   5   5   4   4.5     BARLETTA   JOE   Back   2   D   +11   D   510   1   0   0.830   2   1   1.7     BARTIES   BICHARD   Back   5   C   6   5   4.4   3   4.2     BENTLEY   ROBARD   Back   2   D   6   5   4.0     BERY   BIL   Back   2   D   6   50   4   4.8     BECKWOOD   BR	Recent->									
ANNAIAN   ROBERT   Front   2   D     ARMNAIAN   ROBERT   Front   2   D     ARMSTRONG   TOM   Back   6   B   EVEN     ASSINI   RON   Front   5   B   5   4.5     BARBOSA   Bockaro   Front   1   D   5   4.4.5     BARELETTA   JOE   Back   2   D   +11   D     BARELETTA   JOE   Back   6   B   -22   4   40   4   3   2.3     BARTLEY   JAMES   Front   4   C   50   5   4   4.8     BEAUPRE   RONADD   Front   3   C   500   4   3   4.2     BERTY   BALL   Back   2   D   10   4   4   3   2   1   1.9     BERTY   BL   Back   2   D   1   500   2   1   1.3	5 4 7									
ARMSTRONG   Tom   Back   6   B   EVEN     ASSINI   RON   Front   5   B   5   10   6   5   5     BAJDEK   JOE   Back   4   D   5   4   4.5     BARBOSA   RICHARD   Front   1   D   5   4   4.3   2.3     BARLETTA   JOE   Back   2   D   +1   D   5   4   4.5     BARLETTA   JOE   Back   6   B   -2   3   330   2   1   1.7     BARTILES   RICHARD   Back   5   C   -   6   5   4.8     BEATILES   RICHARD   Front   3   C   -   50   4   3.2   3.3     BEATILES   RICHARD   Front   3   C   -   50   4   3.3   2   3.3   3.3   2   3.3   3.3   2   3.3 <td< td=""><td>8 8 8</td></td<>	8 8 8									
ASSINI BASINITOTION   Ron   Front   5   B   D     BASIDEK   JOE   Back   4   D   5   8   5   4   4.5     BARLETTA   JOE   Back   2   D   +1   0   5.0   4   4.5     BARLETTA   JOE   Back   2   D   +1   0   0.8     BARLETTA   JOE   Back   2   D   +1   0   0.8     BARLETTA   JOE   Back   5   C   -   4   50   6   5   4.8     BARTIES   RICHARD   Back   5   C   -   520   5   4   4.8     BEAUPRE   ROALD   Front   3   C   -   520   3   2   3.3     BERTEY   Ball   Back   2   D   -   530   2   1   1.9     BESSONE   CARLO   Front   3   C   -2	1 3 1									
BAJDEK   JOE   Back   4   D     BARBOSA   RICHARD   Front   1   D   540   4   3   2.3     BARBOSA   RICHARD   Front   1   D   510   1   0   0.8     BARRY   DAND   Back   6   B   -2   3   530   2   1   1.7     BARRY   DAND   Back   5   C   -   50   4   3   4.2     BATTLES   RICHARD   Back   5   C   -   50   4   4.8     BEGHLEY   JAMES   Front   3   C   -   520   6   5   4.0     BERTETT   DAVE   Front   10   A   +1   A   Back   2   D   -   530   2   1   1.9     BERTETT   DAVE   Front   2   D   -   4   3   3.7     BLACKWOOD   BRIAN <t< td=""><td>766</td></t<>	766									
BAJDEK   JOE   Back   4   D   -     BARBOSA   RICHARD   Front   1   D   -   540   4   3   2.3     BARLETTA   JOE   Back   2   D   +1   D   510   1   0   0.8     BARRY   DANID   Back   6   B   -2   2   1   1.7     BASTIANI   TONY   Front   4   C   4   50   4   3   4.2     BATTLES   RICHARD   Back   5   C   -   50   4   4.8   50   4   4.8     BEAUPRE   ROMALD   Front   3   C   -   520   6   5   4.0     BERTETTI   DAME   Front   10   A   +1   A   Back \$40   11   530   2   1   1.9     BERTETTI   DAME   Front   1   D   -1   D   50   4 <td< td=""><td>546</td></td<>	546									
BARBOSA   NICHARD   Front   1   D     BARLETTA   JOE   Back   2   D   +1     BARRY   DAVID   Back   6   B   -2     BARRY   DAVID   Back   6   B   -2     BARTLES   NICHARD   Back   5   C     BATTLES   NICHARD   Back   5   C     BATTLES   NICHARD   Back   5   C     BEALPRE   RONALD   Front   6   C     BEIGHLEY   JAMES   Front   3   C     BERRY   BILL   Back   2   D     BERTETTI   DAVE   Front   2   D     BERTETTI   DAVE   Front   2   D     BLACKWOOD   BRIAN   Back   2   D     BOTELHO   ARTHR   Front   5   C   Back   4   3   3.2     BOYCE   BOB   Back   6   B	4 4 5									
BARLETTA   JOE   Back   2   D   +1   D   Front   \$20   3   \$30   2   1   1.7     BARRY   DAVID   Back   6   B   -2   4   \$50   6   5   4.8     BATILES   RICHARD   Back   5   C   5   4   \$50   6   5   4.8     BEAUPRE   RONALD   Front   6   C   520   5   4   4.8     BEAUPRE   RONALD   Front   3   C   5   4.0   50   4.0   5   4.0     BERTETI   JAMES   Front   3   C   5   4.0   50   4.0   9   9.7     BERTETTI   DAVE   Front   2   D   -   530   2   1   1.3     BESSONE   CARLO   Front   1   D   -1   D   Back   50   4   3   3.7     BONGIOVANNI	2 1 (									
BARRY   DAVID   Back   6   B   -2     BASTIANI   TONY   Front   4   C   50   4   3   4.2     BATTLES   RICHARD   Back   5   C   5   4   4.8     BEAUPRE   RONALD   Front   6   C   5.0   4   4.4   6.5   4.0     DEIGHLEY   JAMES   Front   3   C   5.20   6   5   4.0     DEIGHLEY   JAMES   Front   10   A   +1   A   Back \$40   11   550   10   9   9.7     BERTLEY   ROBERT   Front   2   D   5.00   4   3.3   7.1   1.9   9.7 <td>3 2 3</td>	3 2 3									
BASTIANI   TONY   Front   4   C     BATTLES   RICHARD   Back   5   C     BEAUPRE   ROMALD   Front   6   C     BEIGHLEY   JAMES   Front   3   C     BERRY   BILL   Back   2   D     BERRY   BILL   Back   2   D     BERSTETTI   DAVE   Front   2   D     BERSONE   CARLO   Front   4   B     BLACKWOOD   BRIAN   Back   2   D     BOOTELHO   ANTHONY   Front   1   D   -1     BOOTELHO   ARTHUR   Front   5   C   -2     BOTELHO   ARTHUR   Front   5   C   +2     BOYCE   BOB   Back   7   B   -2     BURKLEY   JIM   Back   6   B   -     BURKE   Front   10   A   -2   -	4 7 5									
BATTLES   RICHARD   Back   5   C     BEAUPRE   RONALD   Front   6   C     BEIGHLEY   JAMES   Front   3   C     BEIGHLEY   JAMES   Front   3   C     BERTLEY   ROBERT   Front   10   A   +1     BERTY   BILL   Back   2   D   D     BERTTI   DAVE   Front   2   D   11   \$80   10   9   9.7     BERTETI   DAVE   Front   2   D   -   500   2   1   1.9     BESSONE   CARLO   Front   4   B   -   \$90   4   3   3.7     BLACKWOOD   BRIAN   Back   2   D   -   1   \$10   2   1   1.3     BOOTH   WALTER   Back   3   C   -2   BC   5   \$30   7   6   5.6     BOYCE <td< td=""><td>4 3 3</td></td<>	4 3 3									
BEAUPRE   RONALD   Front   6   C     BEIGHLEY   JAMES   Front   3   C     BEIGHLEY   JAMES   Front   10   A   +1     BERTLEY   ROBERT   Front   10   A   +1     BERTY   BIL   Back   2   D   500   530   2   1   1.9     BERTTI   DAVE   Front   2   D   500   540   2   1   1.3     BESSONE   CARLO   Front   4   B   C   540   2   1   1.3     BONGIOVANNI   ANTHONY   Front   1   D   -1   D   Back \$10   1   \$50   2   1   1.4     BOOTH   WALTER   Back   3   C   -2   E   1   \$50   2   1   1.4     BOYCE   BOB   Back   7   B   -2   E   \$50   \$30   7   6   5.	6 5 5									
Design Ley   james   Front   3   C     BEIGHLEY   james   Front   10   A   +1   A   Back   \$20   3   2   3.3     BENTLEY   ROBERT   Front   10   A   +1   A   Back   \$40   11   \$80   10   9   9.7     BERRY   BILL   Back   2   D   -   530   2   1   1.9     BERSONE   CARLO   Front   4   B   -   510   2   1   1.3     BLACKWOOD   BRIAN   Back   2   D   -   -   1   510   2   1   1.4     BOOTH   WALTER   Back   3   C   -2   -2   1   550   4   3   3.9     BOYCE   BOB   Back   7   B   -2   -   5   530   7   6   5.6     BOYCE   BOB   Back	5 6 7									
Distribution   Distribution<	3 3 3									
DERRY   BILL   Back   2   D   I   S30   2   1   1.9     BERRY   BILL   DAVE   Front   2   D   530   2   1   1.9     BESSONE   CARLO   Front   4   B   50   2   1   1.3     BLACKWOOD   BRIAN   Back   2   D   50   4   3   3.7     BONGIOVANNI   ANTHONY   Front   1   D   -1   D   Back   2   1   1.4     BOOTH   WALTER   Back   3   C   -2   E   C   Back   \$10   3   2   2.8     BOTELHO   ARTHUR   Front   5   C   +2   C   Back   \$20   6   \$50   4   3   3.9     BOYCE   BOB   Back   7   B   -2   C   Back   \$20   5   \$30   7   6   5.6     BURK	11 11 1									
DERT   DAL   Date   Front   2   D     BERTETTI   DAVE   Front   4   B   50   4   3   3.7     BESSONE   CARLO   Front   4   B   50   4   3   3.7     BLACKWOOD   BRIAN   Back   2   D   50   4   3   3.7     BONGIOVANNI   ANTHONY   Front   1   D   -1   D   Back \$10   1   \$50   2   1   1.4     BOOTH   WALTER   Back   3   C   -2   C   Back \$10   1   \$10   3   2   2.8     BOTELHO   ARTHUR   Front   5   C   +2   C   Back \$20   6   \$50   4   3   3.9     BOYCE   BOB   Back   7   B   -2   C   Back \$20   6   \$50   4   3.0     BURKE   JIM   Back   6   B <td>2 2 2</td>	2 2 2									
BESSONE   CARLO   Front   4   B     BLACKWOOD   BRIAN   Back   2   D   50   4   3   3.7     BLACKWODD   BRIAN   Back   2   D   50   4   3   3.7     BONGIOVANNI   ANTHONY   Front   1   D   -1   D   Back   2   1   2.2     BOOTH   WALTER   Back   3   C   -2   1   510   3   2   2.8     BOTELHO   ARTHUR   Front   5   C   +2   C   Back   \$10   3   2   2.8     BOTELHO   ARTHUR   Front   5   C   +2   C   Back   \$20   6   \$50   4   3   3.9     BOYCE   BOB   Back   7   B   -2    5   \$30   7   6   5.6     BROWN   LARRY   Front   3   D   +4   3	1 2 1									
BLACKWOOD   BRIAN   Back   2   D     BONGIOVANNI   ANTHONY   Front   1   D   -1   D   Back   \$40   2   1   2.2     BONGIOVANNI   ANTHONY   Front   1   D   -1   D   Back   \$10   3   2   1   1.4     BOOTH   WALTER   Back   3   C   -2   -2   1   \$10   3   2   2.8     BOTELHO   ARTHUR   Front   5   C   +2   C   Back   \$20   6   \$50   4   3   3.9     BOYCE   BOB   Back   7   B   -2   5   \$30   7   6   5.6     BROWN   LARRY   Front   5   D   -4   4   \$90   5   4   3.0     BUCKLEY   JIM   Back   6   B   -2   5   \$30   2   1.7     BURKE   ED	4 3 4									
BONGIOVANNI   ANTHONY   Front   1   D   -1   D   Back   \$10   1   50   2   1   1.4     BOOTH   WALTER   Back   3   C   -2   1   \$10   3   2   2.8     BOTELHO   ARTHUR   Front   5   C   +2   C   Back   \$10   3   2   2.8     BOTELHO   ARTHUR   Front   5   C   +2   C   Back   \$20   6   \$50   4   3   3.9     BOYCE   BOB   Back   7   B   -2    5   \$30   7   6   5.6     BOWN   LARRY   Front   5   D   -4    \$40   6   5   4.8   3.0     BURKLEY   JIM   Back   6   B   -   \$50   3   2   1.7     BURKE   ED   Front   10   A   -2   -	2 2 2									
BOOTH   WALTER   Back   3   C   -2   1   5   5   1   1   5   1   1   5   1 <th1< th="">   1   1   &lt;</th1<>										
BOTELHO   ARTHUR   Front   5   C   +2   C   Back   \$2   6   \$50   4   3   3.9     BOYCE   BOB   Back   7   B   -2   C   Back   \$2   5   \$30   7   6   5.6     BROWN   LARRY   Front   5   D   -4   5   1   \$90   5   4   3.0     BUCKLEY   JIM   Back   6   B   -2   5   \$30   7   6   5.6     BURKE   ED   Front   3   D   -4   -2   -4   -2   -2   -2   -2   -2   -2   -2   -2 <th< td=""><td>3 3 2</td></th<>	3 3 2									
BOYCE   BOB   Back   7   B   2     BROWN   LARRY   Front   5   D   -4     BUCKLEY   JIM   Back   6   B     BURKE   ED   Front   10   A   -2     BURKE   HANK   Front   10   A   -2     BURKE   JOE   Front   10   A   -2     BURKE   JOE   Front   12   A   -2     BURKE   JOE   Front   5   C   +2     BUTCHER   SIMON   Back   10   A   -2     CALVERT   IAN   Front   9   A   -2   8   \$40   10   9   7.2     CALVERT   IAN   Front	3 5 6									
BROWN LARRY Front 5 D -4   BUCKLEY JIM Back 6 B 1 \$90 5 4 3.0   BUCKLEY JIM Back 6 B 1 \$90 5 4 3.0   BUCKLEY JIM Back 6 B 1 \$90 5 4 3.0   BURKE BILL Front 3 D 1 \$90 6 5 4.8   BURKE ED Front 10 A -2 8 \$40 10 9 9.6   BURKE JOE Front 12 A -2 10 \$70 12 11 9.9   BURKE JOE Front 5 C +2 C Back \$20 6 \$50 4 3 3.2   BUTCHER SIMON Back 10 A -2 8 \$40 10 9 7.2   CALVERT IAN Front 9 A -2										
BUCKLEY   Jim   Back   6   B     BUCKLEY   Jim   Back   6   B     BURDITT   BILL   Front   3   D     BURKE   ED   Front   10   A   -2     BURKE   HANK   Front   12   A   -2     BURKE   JOE   Front   5   C   +2     BURKE   JOE   Front   5   C   +2     BUTCHER   SIMON   Back   10   A   -2     CALVERT   IAN   Front   9   A   -2     CANNON   JERRY   Back   2   D   +1   D   Front \$10   9   7.2     CAPOZZI   DAN   Back   9   A   +2   A   Front \$10   10   570   8   7   7.8										
BURDITT   BILL   Front   3   D     BURKE   ED   Front   10   A   -2     BURKE   HANK   Front   10   A   -2     BURKE   HANK   Front   12   A   -2     BURKE   JOE   Front   5   C   +2     BURKE   JOE   Front   5   C   +2     BUTCHER   SIMON   Back   10   A   -2     CALVERT   IAN   Front   9   A   -2     CANNON   JERRY   Back   2   D   +1   D   Front \$10   9   8   550   2   1   1.5     CAPOZZI   DAN   Back   9   A   +2   A   Front \$10   10   570   8   7   7.8	5 6 4									
BURKE   ED   Front   10   A   -2     BURKE   HANK   Front   12   A   -2     BURKE   JOE   Front   12   A   -2     BURKE   JOE   Front   5   C   +2   C   Back \$20   6   \$50   4   3   3.2     BUTCHER   SIMON   Back   10   A   -2   8   \$40   10   9   9.9     CALVERT   IAN   Front   9   A   -2   8   \$40   10   9   7.2     CANNON   JERRY   Back   2   D   +1   D   Front \$20   3   \$50   2   1   1.5     CAPOZZI   DAN   Back   9   A   +2   A   Front \$10   10   \$70   8   7   7.8	7 5 5									
BURKE   HANK   Front   12   A   -2     BURKE   JOE   Front   12   A   -2     BURKE   JOE   Front   5   C   +2   C   Back   10   \$70   12   11   9.9     BURKE   JOE   Front   5   C   +2   C   Back   20   6   \$50   4   3   3.2     BUTCHER   SIMON   Back   10   A   -2   8   \$40   10   9   7.2     CALVERT   IAN   Front   9   A   -2   8   \$40   10   9   7.2     CANNON   JERRY   Back   2   D   +1   D   Front<\$20	2 4 2									
BURKE   JOE   Front   5   C   +2   C   Back   20   6   550   4   3   3.2     BUTCHER   SIMON   Back   10   A   -2   C   Back   20   6   550   4   3   3.2     BUTCHER   SIMON   Back   10   A   -2   C   Back   20   6   550   4   3   3.2     CALVERT   IAN   Front   9   A   -2   8   \$40   10   9   7.2     CANNON   JERRY   Back   2   D   +1   D   Front   \$20   3   \$50   2   1   1.5     CAPOZZI   DAN   Back   9   A   +2   A   Front   \$10   10   \$70   8   7   7.8	10 10 9									
BUTCHER   SIMON   Back   10   A   -2     CALVERT   IAN   Front   9   A   -2   8   \$40   10   9   7.2     CANNON   JERRY   Back   2   D   +1   D   Front   \$20   3   \$50   2   1   1.5     CAPOZZI   DAN   Back   9   A   +2   A   Front   \$10   \$70   8   7   7.8	14 12 1									
CALVERT   IAN   Front   9   A   I   D   Front   \$10   \$10   \$10   9   8   8.5     CANNON   JERRY   Back   2   D   +1   D   Front   \$20   3   \$50   2   1   1.5     CAPOZZI   DAN   Back   9   A   +2   A   Front   \$10   \$70   8   7   7.8	5 3 6									
CANNON   JERRY   Back   2   D   +1   D   Front   \$20   3   \$50   2   1   1.5     CAPOZZI   DAN   Back   9   A   +2   A   Front   \$10   \$70   8   7   7.8	6 12 9									
CAPOZZI   DAN   Back   9   A   +2   A Front \$10   10   \$70   8   7   7.8	989									
	1 3 3									
ICARDOZA PAT Back 3 D -1 2 \$60 3 2 2.6	981									
	2 4 2									
CARUCCI CHARLES Front 3 C \$0 3 2 3.2	3 2 2									
CARVER HAROLD L Front 1 D \$0 1 0 0.4	100									
CATANZANO   PAUL   Back   7   B   -2   5   \$40   7   6   5.3	796									
CAVALLARO   SEB   Front   5   C   -2   3   \$70   5   4   4.0	5 5 4									
СІАССІА том Front 6 B +4 B Back \$40 8 \$40 4 3 3.4	5 3 8									
CICCARIELLO JOSEPH 4 C \$0 4 3 3.1	5 3 3									
CIULLA   gus   Front   5   C   \$40   5   4   3.7	4 4 6									
COCCHIARO   TONY   Front   6   B   -3   3   \$20   6   5   4.3	7 5 5									
COLEMAN FRANCIS Front 6 C \$40 6 5 4.1	7 5 5									
COLLINS BILL Back 6 B \$20 6 5 4.8	4 4 7									
CONSTANTINE PETER Back 4 D -2 2 \$40 4 3 2.9	5 3 3									
COSTELLO   PETER   Back   11   A   +2   A Front \$10   12   \$30   10   9   9.4	9 10 1									
CRANNEL   JON   Back   8   A   -3   6   \$40   9   8   8.1	8 8 8									
CREIGHTON BOB Back 10 A -7 4 \$30 11 10 9.5	11 10 1									

HILLVIEW SENIOR MEN'S GOLF LEAGUE																
		NEXT LU		PTEN	IBER 18				38th SEASON							
		ROUND 14		ROUN		RESULTS	<b>.</b>	8/7/2		HISTORY						
		TEE-TIME		ROON	Points		,	0/1/2		Won	r	111310		Las	+ 3	
		LIST			over			Poi	ints	in		Minimum	Average	Sco		
		SCHEDULED	New	Assigned	Old		)		ored	2024	Old	Point	Point	Adjst		
MEMBER	\$	NINE	Quota*	Flight	Quota	WINNE	RS	Front		**	Quota	Score***	Score****	Recei		
CRISPO	JAMES	Back	3	C	Quota			Tione	Duck	\$0	3	2	2.4	3 3	-	
CUOZZO		Back	5	C						\$70	5	4	3.7	5 4	_	
CURRAN	BOB DAVE	Front	3	C						\$40	3	2	3.1	2 3	_	
D'ENTREMONT	ROGER	Front	4	D						\$50	4	3	2.3	1 3	_	
DALEY		FIOIIL	1	D						\$0	1	0	0.6	0 1	_	
	ROBERT	Back	10	A						\$0 \$20	10	9	8.9	11 9		
DASCOLI	ERNIE	Front	10	A						\$20 \$40	7	9	5.2	9 6		
	DON									\$40 \$0	9	8	7.8	10 8		
DEMAGGIO	DENNIS	Front	9	<u>A</u>						\$0 \$80	9 10	8 9		10 8 8 12	_	
DEMAGGIO	KEN	Front	10	<u>A</u>	-						-	-	8.4		_	
DENARO	PAUL	Front	3	<u> </u>	-2			DO	1	\$20 \$10	3	2	2.6	4 3	_	
DEVOE	ARMAND	Back	3	<u>D</u>				DQ1		\$10 \$20	3	2	2.3	223		
DILIEGRO	том	Back	3	С						\$30	3		3.0		_	
DINSMORE	FRANK	Back	14	Α				DQ5		\$40	14	13	14.3	14 14	_	
DOHERTY	TED		5	С						\$0	5	4	3.4	7 4	_	
DORSEY	PAUL	Front	6	С	+2	C Back	<mark>\$20</mark>		7	\$60	5	4	4.7	4 5	_	
EMMA	SAL	Front	2	D	-2				0	\$30	2	1	1.1	1 2	_	
EVANS	вов	Back	5	С						\$20	5	4	4.3	4 4	_	
FAY	STEVE	Back	2	D						\$30	2	1	1.7	1 1	2	
FERRARO	FRANK	Front	7	Α						\$10	7	6	6.0	76	_	
FILOSI	JOHN	Back	11	Α						\$30	11	10	9.9	13 1	1 11	
FISHER	WAYNE	Back	6	В	EVEN			6		\$10	6	5	6.2	6 6	6	
FITZGERALD	DAVE	Back	7	В	-1			6		\$40	7	6	5.7	8 7	6	
FITZGERALD	RAY	Back	3	D	-1			2		\$80	3	2	2.2	4 2	2	
FLYNN	JIM	Back	6	В	EVEN			7		\$60	7	6	5.8	76	i 7	
FRANZOSA	PAT	Back	4	D						\$60	4	3	3.4	5 5	i 4	
FULLERTON	PAUL	Front	10	Α						\$40	10	9	8.9	9 1	19	
GILARDI	LOU	Back	5	В	+1	<b>B</b> Front	\$10	6		\$30	5	4	4.6	6 4	6	
GIRARD	BUD	Back	9	В						\$20	9	8	7.5	8 8	10	
GOULD	DAVE	Front	8	В				DQ1		\$30	8	7	6.4	7 7	9	
GRANEY	JOHN	Back	3	D						\$20	3	2	1.2	1 4		
GRANNAN	BILL	Front	5	A						\$0	5	4	3.5	6 7	_	
GREEN	ТІМ	Back	6	B				DQ5		\$0	6	5	4.9	5 4	7	
GUNDRUM	ED	Back	6	C	EVEN	C Front	\$10	6		\$70	6	5	5.7	7 7	-	
HAGER	GARY	Back	1	D			ŢĨ			\$40	1	0	0.8	0 0		
HAHN	TERRY	Back	3	C						\$10	3	2	3.3	3 3	_	
HARVEY	DON	Back	8	B	-3			5		\$40	8	7	6.8	7 1		
HENDERSON	RON	Back	6	B	+2	B Front	\$40	7		\$80	5	4	5.0	5 5	-	
HERB	BARRY	Back	10	A	EVEN	<b>B</b> FIOR	ΨŦU	10		\$60	10	9	8.6	10 12		
HOBBY	HARRIE	Back	7	A	LVEN			10		\$30	7	6	6.0	7 6	_	
HOOD		Back	1	D						\$40	, 1	0	0.0	0 0	_	
НООД	CHET		14					DQ5		\$60	14	13	10.8	18 13	_	
	GREGORY	Back		A				DQ3		\$20	4	3	3.1	4 3	_	
HUNT	DAVID	Front	4	C						\$20	4	9	8.8	4 3 9 1	_	
HURTON	BRIAN	Front	10	A						\$20 \$20	10 7				_	
JENSEN	RICHARD	Back	7	B								6	6.0		_	
JESSER	RICHARD	Front	8	B						\$40	8	7	6.4	8 1	_	
JEZOWSKI	JIM	Back	6	C						\$20	6	5	4.4	4 4		
JOSEPHSON	BILL	Back	3	С	-2			1		\$0	3	2	2.3	2 4		
KAES	отто	Front	8	В	+3	B Back	<b>\$10</b>		10	\$50	7	6	6.3	7 7	10	

### League Website: www.hillviewseniorgolf.com

HILLVIEW SENIOR MEN'S GOLF LEAGUE																		
NEXT LUNCHEON SEPTEMBER 18										38th SEASON								
ROUND 14				ROUN	D 13 F	RESULTS	24	HISTORY										
		TEE-TIME			Points				Won			-	Las	st 3				
		LIST			over		Po	ints	in		Minimum	Average	Sco	res				
		SCHEDULED	New	Assigned	Old		Sco	ored	2024	Old	Point	Point	Adjst	d Pts				
MEMBER	RS	NINE	Quota*	Flight	Quota	WINNERS	Front	Back	**	Quota	Score***	Score****	Rece	nt->				
KASPZAK	KENNETH	Back	3	D			DQ5		\$20	3	2	2.2	2 4	2				
KLOCKOW	DENNIS	Front	1	D					\$0	1	0	1.4	1 1	_				
KWIATKOWSKI	CHESTER A	Front	7	Α	-3			5	\$20	8	7	6.8	8 7	_				
LAMONTAGNE	HENRY	Front	7	В	-4			3	\$20	7	6	5.4	8 6					
LANKOWSKI	JAN	Back	1	D	EVEN		1		\$10	1	0	1.2	1 1	_				
LAQUIDARA	PETER	Back	8	<u>A</u>	EVEN		9		\$20	9	8	7.3	8 9	-				
LARSON	GEORGE	Back	11	A					\$50	11	10	8.5	10 1					
	MATT	Back	9	A					\$60	9	8	8.5	10 1					
LINEHAN	JEFF	Front	7	B					\$60	7	6	5.3	8 7					
LOCKE	CHARLES	Back	5	В					\$20	5	4	4.9	5 5					
LOGSDON	PHIL	Front	3	C					\$60 \$50	3	2	2.9	3 3 8 8					
LONGO	ERNIE	Back	7	C					\$50 \$0	4	3	5.3 3.6	5 4					
MACARTHUR	KEN	Back	4	C	10	A Frank ¢40	45		\$0 \$40	9	8	3.0 8.9	98	_				
MACDONALD MACDONALD	JOHN	Back	12 4	A B	+6 -1	A Front \$40	15 3		\$40 \$0	9 4	3	3.6	4 5					
	LEONARD	Back	4	C	+1		3	4	\$0 \$0	3	2	2.8	4 3					
MACISAAC MAGUIRE	DAN	Front Back	3 5	В	EVEN		5	4	\$0 \$0	5	4	4.3	6 6					
MARCHESE	CHARLES	Front	3	D	EVEN		5		\$20	3	2	1.6	2 4					
MARRIER	PAUL	Back	12	A					\$30	12	- 11	10.1	13 1					
MAZUR	DAVE	Front	4	C					\$60	4	3	3.2	4 4					
MCCORMICK	JOHN	Front	7	В	-1			6	\$20	7	6	6.0	8 7					
MCKALLAGAT	SHAWN	Back	7	A				Ť	\$40	7	6	6.2	7 6					
MCLELLEN	ERNIE	Front	4	c					\$40	4	3	3.4	5 5					
MCQUILKIN	JACK	Front	4	D	+1	D Back \$40		5	\$80	4	3	3.3	3 5	_				
MERCURI	RAYMOND	Back	6	D					\$60	6	5	4.4	6 4	_				
MERKEL	DAVID	Back	8	A					\$40	8	7	7.0	98	3 7				
MILOTTE	ROBERT	Front	4	D					\$10	4	3	2.9	3 5	5 3				
MORAN	JIM		2	D					\$0	2	1	1.8	2 2	2 1				
MULCAHY	BILL	Front	9	Α	-2			7	\$20	9	8	7.6	10 10	0 8				
MURPHY	JAMES	Back	9	Α	+2	A Front \$10	10		\$10	8	7	8.2	8 8	3 10				
MURPHY	WILLIAM	Front	2	D					\$40	2	1	1.3	1 1	3				
NESTOR	PETER	Back	8	С					\$80	8	7	5.2	11 7	7				
NICHOLS	KEVIN	Front	12	Α	-2			10	\$100	12	11	10.7	13 13	2 11				
NICIEWSKY	ROSS	Front	5	В					\$60	5	4	4.5	4 6	5 5				
NOBLE	FRANK	Back	3	С					\$30	3	2	2.4	2 2	2 3				
NORTON	ANDY	Back	4	D					\$50	4	3	2.6	1 5	5 3				
NYE	RAYMOND	Back	7	С	+1	C Front \$40	8		\$100	7	6	4.4	96					
O'CONNELL	ROC	Front	9	Α			DQ1		\$10	9	8	7.0	76					
O'DONNEL	PHIL	Back	6	В	EVEN		6		\$50	6	5	5.5	66	6				
O'KEEFE	RON	Front	5	С					\$20	5	4	4.1	5 5	5 4				
PENNY	AL	Back	6	Α					\$40	6	5	5.9	76					
PETERS	REGGIE	Back	4	D					\$60	4	3	3.1	4 5	_				
PITHIS	STEVEN	Back	5	В					\$20	5	4	4.9	6 6					
POORE	LARRY	Front	8	В					\$80	8	7	6.1		5 10				
POPP	HAROLD	Front	9	Α	-5			4	\$30	9	8	7.8	10 8	_				
PORTER	GLENN	Back	6	В					\$20	6	5	5.8	6 6					
QUIMBY	FRANK	Front	8	В					\$50	8	7	6.5	7 1					
QUINN	PHIL	Back	4	С	-4		1		\$20	5	4	3.8	5 4					
REGO	RICHARD	Back	6	В					\$0	6	5	5.2	5 7	5				

#### League Website: www.hillviewseniorgolf.com

HILLVIEW SENIOR MEN'S GOLF LEAGUE																
		NEXT LU		38th	******											
		ROUND 14	ROUND 13 RESULTS 8/7/24							HISTORY						
TEE-TIME				Room	Points		- 0/1	/24	Won		111010		L	.ast	3	
		LIST			over			Points	in		Minimum	Average	s	core	es	
		SCHEDULED	New	Assigned	Old		s	cored	2024	Old	Point	Point	Adj	std	Pts	
MEMBER	S	NINE	Quota*	Flight	Quota	WINNERS	Fro	Front Back		Quota	Score***	Score****	Re	cent	t->	
RODENHISER	AL	Front	5	B					\$40	5	4	4.8	5	5	5	
ROSS	GEORGE	Back	7	B					\$50	7	6	6.2	8	8	6	
SANTOSUOSSO	FREDDY	Front	5	B	-1			5	\$20	6	5	4.8	6	5	5	
SAVAGEAU	RONALD		0	D					\$0	0	0	0.6	0	0	0	
SEREVITCH	JAMES	Front	9	Α	-3			6	\$90	9	8	7.4	7	11	8	
SHAW	JOHN	Back	3	D					\$50	3	2	1.9	1	1	4	
SIMMONS	GARY	Front	6	В	+1			7	\$80	6	5	5.9	6	6	7	
SMITH	ED	Front	10	Α					\$0	10	9	9.1	10	9	9	
SMITH	PAUL	Front	6	С	-1			5	\$30	6	5	4.2	4	7	5	
SNOW	GEORGE	Back	10	Α					\$40	10	9	8.7	11	9	9	
STACK	GEORGE		5	В					\$0	5	4	4.9	5	6	5	
STRANDBERG	ROBERT	Front	9	Α					\$0	9	8	8.0	9	7	9	
STRATTON	RICHARD	Back	6	С					\$60	6	5	4.9	8	7	6	
SULLIVAN	BILL	Front	13	Α					\$60	13	12	10.4	15	12	-	
SULLIVAN	DANIEL	Front	8	Α					\$90	8	7	6.9	9	8	8	
TALBOT	WALTER	Back	2	D					\$90	2	1	1.8	3	2	1	
TAMMARO	FRANK	Back	6	В					\$50	6	5	4.9	7	5	5	
TAYLOR	JAMES	Front	9	Α	EVEN	A Back \$10	)	9	\$50	9	8	8.5	9	8	9	
TOMPKINS	RICHARD		2	D					\$0	2	1	2.6	2	2	2	
TRICCA	CARL	Front	5	С	-2			3	\$0	5	4	4.3	4	6	4	
TRUITT	DON	Front	8	В	+3	B Back \$10	)	10	\$30	7	6	6.2	6	8	10	
TSAKOS	NICK	Back	5	С					\$40	5	4	4.2	6	6	6	
VIEIRA	JAMES	Back	1	D					\$0	1	0	1.7	1	1	0	
WALDEN	GEORGE	Back	4	С					\$20	4	3	3.8	4	5	4	
WALKER	BILL	Front	4	С				_	\$20	4	3	3.3 5.2	4 8	3	3	
WALL	FRANK	Front	7	С	-3		-	4	\$70 \$40	7	6		• 7	9 7	6 6	
WALSH	том	Back	7 5	A	-4		3		\$40 \$0	5	4	6.8 4.9	5	4	4	
WARD WEINER	CHARLES	Front	5 2	B					\$90	2	4	4.9	3	4	4	
	LAWRENCE	Front		D					\$20	2	1	0.8	1	0	3	
WHALEN WILDER	KEVIN	Front	2	D					\$20	1	0	1.0	1	1	3 1	
WINSLOW	MARK BILL	Back	4	C	-1		4		\$40	5	4	4.0	4	4	_	
WITT	FRANK	Back	1	D			-		\$10	1	0	0.5	1	0	1	
		Buok	· ·						\$0					_		
									\$0							
									\$0							
ROUND 13		SCHEDULE	<u>D ON</u>	NEW ME		<mark>; 17</mark>	*NE\				of LAST 3 S			IT S	CR	
PLAYED FRONT NINE	43	FRONT NINE	79	TOTAL N	IEMBER	<mark>S 177</mark>					E SCORES					
PLAYED BACK NINE	31	BACK NINE	89				**W								RE	
TOTAL PLAYERS	74	UNSCHEDULED	9	RAINOUT or		DATE 1		***MINI		DINT SCO	ORE = OLD (		IUS	1		
WHITE TEE MEMBERS	47	1		AVERAG		A 5.7	**				ATIVE SING		, ст	A P	Ŧ	
GOLD TEE MEMBERS	130				/ERALL						JNTIL 4 ROU					
DQ = DISQUALIFIED	_ ו		NEW	ASSIGNED	1	WINNERS		E 148	1	GC		TO DATE	_	3	01	
	4		QUOTA	FLIGHT									_		_	
TEE CHOSEN	WHITE				М	JST PLAY FRO	M W		ES	YOU	MUST PLAY	YOUR TEE	EVE	N IF		
FOR SEASON	GOLD					UST PLAY FRO					ERS IN GROU					
															-	

DQ1 Wrong Nine || DQ2 Wrong Tee || DQ3 Wrong Scorecard Side || DQ4 No Full Last Names || DQ5 No Date or Signature || DQ6 Other

### League Website: www.hillviewseniorgolf.com

****	IF OTHERS ARE WA	AITING								
	AND NO POINTS ARE									
	POSSIBLE, PLEASE I	PICK UP								
	ROUND 13	WINNERS								
$\star\star\star\star\star\star$	FRONT NINE	BACK NINE								
$\star\star\star\star\star$	13 MEMBERS PLAYED +6 WON \$40	9 MEMBERS PLAYED +1 WON \$40 EVEN WON \$10 ROBERT BENTLEY \$40								
<u>FLIGHT A</u> 45 MEMBERS	PETER COSTELLO \$10 JOHN MACDONALD \$40 JAMES MURPHY \$10	JAMES TAYLOR \$10								
$\star\star\star\star\star\star$										
$\star\star\star\star\star$	15 MEMBERS PLAYED +2 WON \$40  +1 WON \$10	8 MEMBERS PLAYED +4 WON \$40  +3 WON \$10								
FLIGHT B 44 MEMBERS	LOU GILARDI \$10 RON HENDERSON \$40	TOM CIACCIA \$40 OTTO KAES \$10 DON TRUITT \$10								
****										
$\star\star\star\star\star\star$	7 MEMBERS PLAYED +1 WON \$40 EVEN WON \$10	9 MEMBERS PLAYED +2 WON \$20								
<u>FLIGHT C</u> 44 MEMBERS	ED GUNDRUM \$10 RAYMOND NYE \$40	ARTHUR BOTELHO \$20 JOE BURKE \$20 PAUL DORSEY \$20								
$\star\star\star\star\star$										
****	8 MEMBERS PLAYED +1 WON \$20	5 MEMBERS PLAYED +1 WON \$40 -1 WON \$10								
<u>FLIGHT D</u> 44 MEMBERS	JOE BARLETTA \$20 JERRY CANNON \$20	ANTHONY BONGIOVANNI \$10 JACK MCQUILKIN \$40								
****										
	AUGUST 7, 2024	38th SEASON								
$\star\star\star\star\star$		PLAYED >=50% OF ROUNDS								
	84% (148) OF MEMBERS	WON 301 GOLF PRIZES								

# **IF OTHERS ARE WAITING**

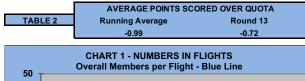


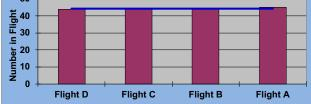
## AND NO POINTS ARE

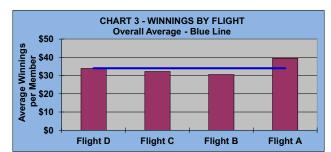


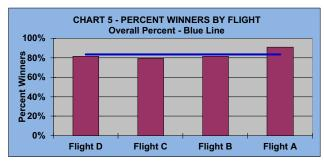
# POSSIBLE, PLEASE PICK UP



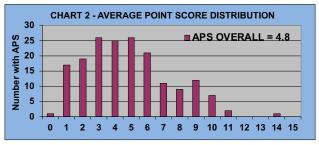


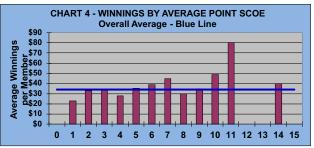


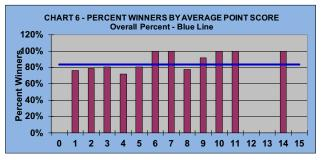














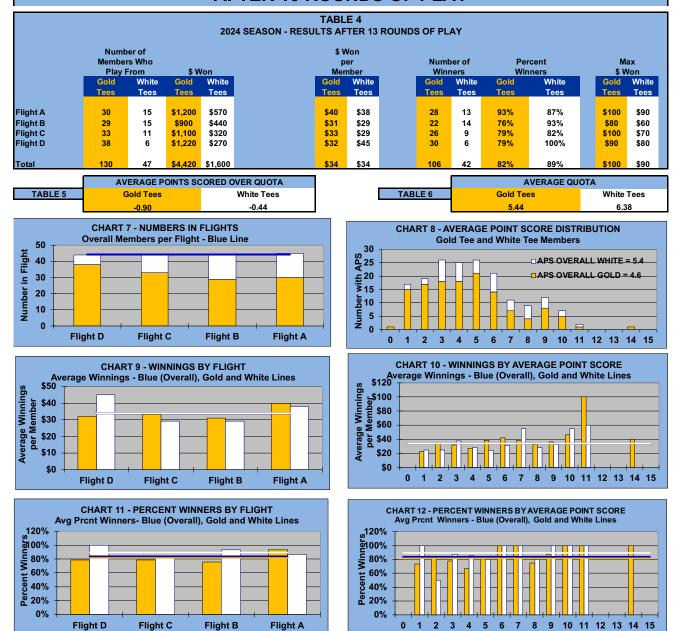
# AND NO POINTS ARE

**IF OTHERS ARE WAITING** 



# POSSIBLE, PLEASE PICK UP

### GOLD AND WHITE TEES COMPARISON AFTER 13 ROUNDS OF PLAY



#### WINNING POINTS **OVER QUOTA (WPOQ) AFTER 13 ROUNDS OF PLAY CHART 13 - TOTAL WINNING POINTS OVER QUOTA** 100 80 WPOQ Avg +2; 301 Wins 60 40 20 0 EVEN +2 +3 +4 +5 +7 +8 +10 -1 +1 +6 +9 CHART 14 - 1st & 2nd PLACE WPOQ 60 50 1st PI Avg +2.7; 155 Wins 40 2nd Pl Avg +1.3; 146 Wins 30 20 10 0 -1 EVEN +1 +2 +3 +4 +5 +6 +7 +8 +9 +10 **CHART 15 - WPOQ BY FLIGHT** 30 Flt A Avg +2.6; 72 Wins 25 Flt B Avg +2.3; 69 Wins 20 Flt C Avg +2.2; 70 Wins 15 Flt D Avg +1.2; 90 Wins 10 5 0

-1

EVEN

+1

+2

+3

+4

+5

+6

+7

+8

+9

+10

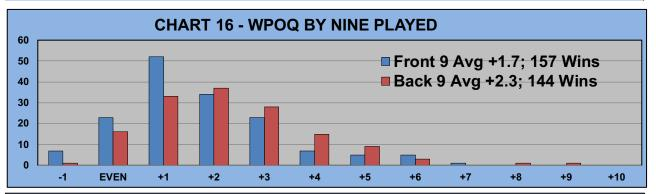
# WINNING POINTS

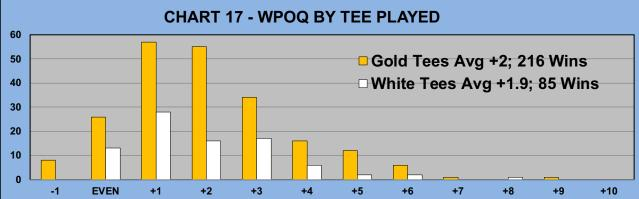


# **OVER QUOTA (WPOQ)**



#### AFTER 13 ROUNDS OF PLAY





#### CHART 18 - QUOTA, APS AND WPOQ AVERAGES Avg Q White Tees APS Overall Avg Q Overall Avg Q Gold Tees **Avg WPOQ White Tees** -Avg WPOQ Overall Avg WPOQ Gold Tees ROUND